

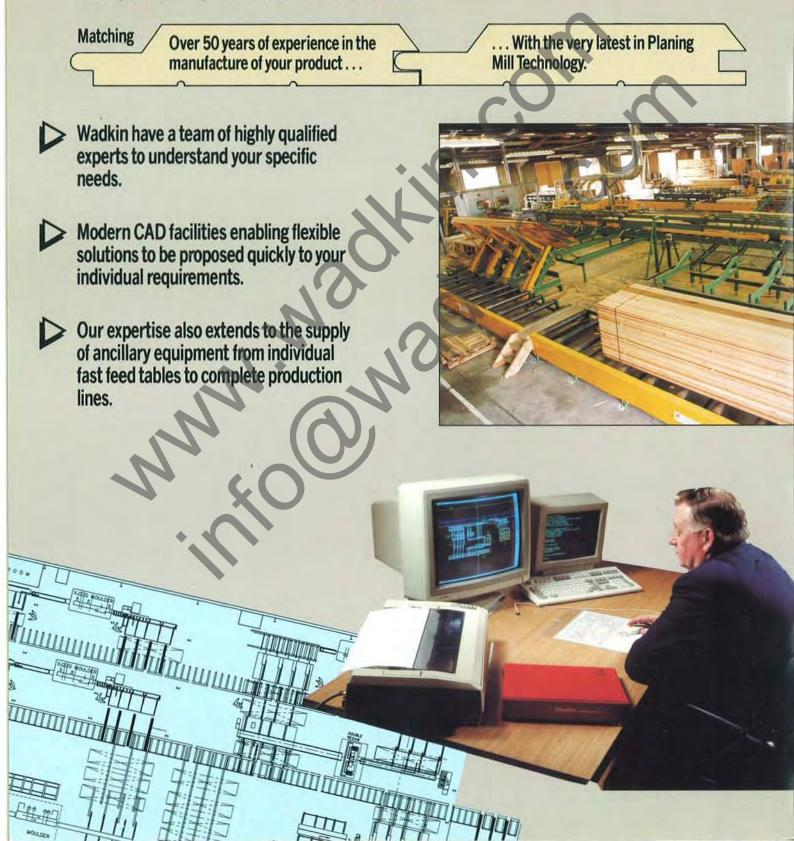




Crossgate Drive, Queen's Drive Industrial Estate, Nottingham NG2 1LW Tel: 0115 986 5201 Fax: 0115 986 2820

BREAKING THE BARRIERS TO FASTER PRODUCTIVITY

With the ever growing need for increased productivity, economies of scale and reduction in costs, you need to plan your investments carefully.



THROUGHPUT AND INCREASED

Wadkin's expertise in tooling, cutter grinding equipment and after sales care ensure that your finished products are produced to give maximum utilisation of your Moulding Machinery with optimum and consistent finish.



R.D.T. Setting System

Computer Aided Setting System

SUPER XJ/S HIGH SPEEL

The Super XJS series has been designed to meet the changing needs and high production requirements of the Planing Mill Industry.

The unique Wadkin heavy duty feedworks combined with driven table rollers throughout the machine ensure positive feeding of timber for your high speed requirements and quality finishing.

Hydro outboard bearings and long life heavy duty super precision spindle assemblies ensure that the new Super XJS will have minimal downtime with the highest quality output.

True radial chipbreakers at side and top heads ensure safety and optimum control at high speeds.

Time is saved in setting up with the built in "cassette type" combined straight and profile jointers to all heads which are all easily adjusted from the front of the machine.

The result is a planer moulder worthy of carrying your production and company name into the future.

120 m/min PLANING & MOULDING MACHINES

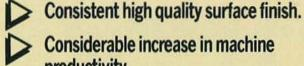


➢ High speed production − 120m/min for faster throughput and increased profitability.

Wadkin

Positive feeding with integrated push -and throughfeed system for ease of handling even difficult and wet timbers.

Total flexibility of head configuration and specific options to enable you to tailor the machine to your specific application requirements.



Considerable increase in machine productivity.



Fully cast body, solid hard chrome plated bedplates and fences offer durability and accurate machine capability.

STANDARD AND OPTIONAL FEATURES



Extended cutter life and improved finish with the option of prerelieving heads. Side head bedplates are easily adjustable laterally for varying cutting circles.



All heads with the option of combined straight and profile jointing capability.



Moulding performance enhanced with close centre, top and bottom head module. True-radial action chipbreaker giving optimum control and ensuring maximum safety.

Reduced downtime with dial-a-size through to a fully integrated CNC system.




The Wadkin GRP Penclosure symbolises continuing commitment to noise reduction.

0

Multisaw splitting facilities including riving knives and anti-kick back devices illustrated here by the "G" unit give up to 120mm depth of cut.





Δ

Tailored cutter head configuration and horsepower to meet your specific requirements. Full cardan shaft drive for reduced maintenance.

> Latest safety standards are met with all moving parts enclosed for operator protection.





Effortless feeding of thin and difficult material up to 120m/min, guaranteed with top and bottom feed rolls throughout the machine.

Δ

SPECIFICATIONS

CAPACITIES

Maximum size of timber admitted Maximum size of finished timber (Using maximum tool diameter 205 mm) Minimum size of finished timber 15x6 mm (without fast feed table)

230x130 mm 220x120 mm

FEED SYSTEMS

Feed Speed variable from 10-120 m/min with options of hydraulic or mechanical drive.

Full Cardan Shaft Drive to all Top and Bottom Heads. Feed Rollers are all shaft mounted.

FEED ROLLS Pneumatically loaded Heavy duty four roll push feed

Width per station Intermediate Rollers

Width per station **Driven Table Rollers**

Spindle Diameter

Optional

HIGH PRECISION SPINDLE DETAILS Spindle Speed

6000 R.P.M. 40mm plain 50, 1 13/16",-21/8"

140 mm diameter

140 mm diameter

2x180 mm diameter above 2x180 mm diameter below 3x50 mm Interchangeable

Hardened 2x20 1x10 Interchangeable

Pneumatically loaded upwards

Spindle Bearings Super precision heavy duty spindle. Spindle barrel mounted in 105mm diameter maintenance free housing.

Hydro outboard bearings standard to all horizontal spindles. Axial adjustment of spindle without outboard depressurisation.

SPINDLE MOTORS

Standard motor rating 7.5 kW (10 hp) with direct on-line starting. **Optional Motor Rating** 11 kW (15 hp)

Vertical spindles

15 kW (20 hp) 18 kW (25 hp)

Optional Motor Rating Horizontal spindles

11 kW (15 hp) 15 kW (20 hp) 18 kW (25 hp) 22 kw (30 hp)

NOTE: Auto star delta starting included on all motors of 11 kW (15 hp) and above.

CUTTING CIRCLES

Minimum cutting circle all heads Maximum cutting circles vertical

Maximum cutting circles horizontal

125 mm diameter 205 mm diameter (10 mm below bed) 205 diameter planing and jointing 250 diameter profiling and saws (50mm depth of cut).

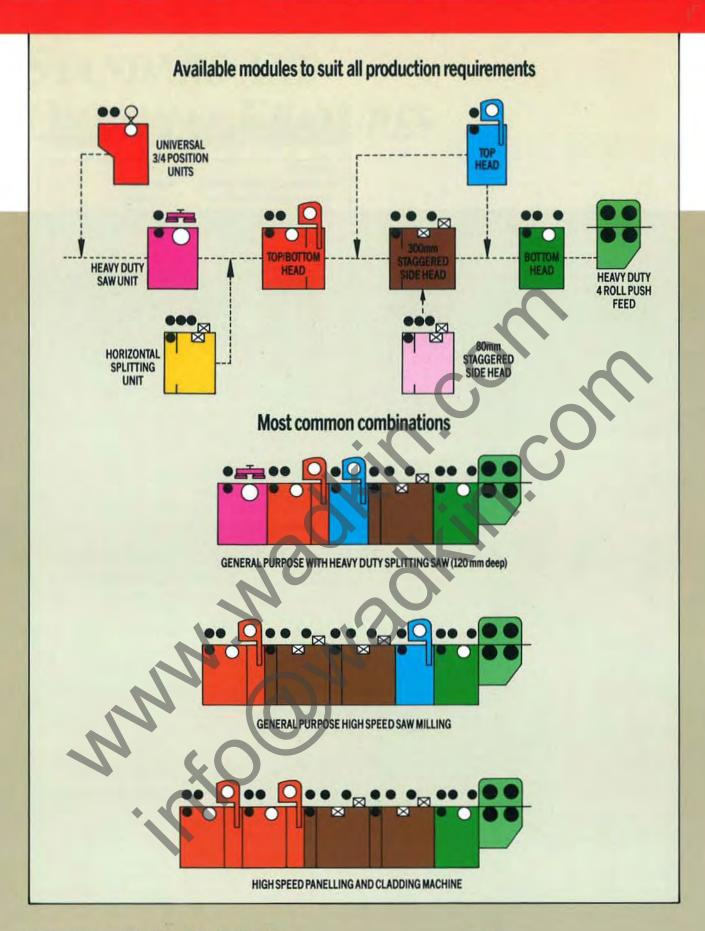
STANDARD FEATURES

Full width solid hard chrome plated bed and fences. Screw adjustable bed plates to suit infinitely variable cutting circles at side heads.

True radial action chipbreaker assembly at near side head. True radial action chipbreaker assembly to each top head. Mechanical digital readouts to both axes of all spindles except first bottom head. Adjustable to 1/100 mm (0.01 mm)

As our policy is to constantly improve design, the details given in the leaflet are not to be regarded as binding.

Certain illustrations show guarding removed for clarity.





Wadkin Leicester Green Lane Works, Leicester LE5 4PF, England Telephone: 0533 769111 Telex: 34646 Wadkin G Fax: 0533 742310

A member of the Wadkin Group of Companies

PARTI PARTI ASSURED IN

Equivalent ISO 9001, EN 29001 Leaflet No. 1486/432 Printed in England